

ZONÅ

CUSTOMIZED FUNCTION, AESTHETIC CONSISTENCY

SEPARATE SPACE IN **STYLE**

ZONA GLÁSS WALL SYSTEMS

Why LYNX?

H

LYNX TELESCOPIC is the premium multi-panel sliding glass wall solution. Combining ease of operation and ultimate design flexibility, LYNX systems deliver customized function with aesthetic consistency. Available in a variety of configurations, finishes, and sizes, all LYNX Systems come standard with a consistent $1 \frac{1}{2}$ " aluminum profile, allowing for seamless integration throughout the ZONA product lines.

Proudly made in the USA, all ZONA Glass Wall Systems come with a comprehensive 5-year limited warranty, providing peace of mind and long-term performance reliability.



System Thresholds

Product Specifications

NOMINAL GLASS THICKNESS	$\frac{3}{8}$ or $\frac{1}{2}$
MAX. PANEL WEIGHT	260 lbs
MAX. PANEL HEIGHT	120″
MAX. PANEL WIDTH	42"
PANEL DEPTH	$1 \frac{1}{4}$
INTERLOCK WIDTH	$1 \frac{1}{2}$
ALLOWABLE DEFLECTION	¹ / ₈ " per 12' (ASTM E557)
INTERSECTING POST	Available at 1 $1/2$, 3", or 5"
MAXIMUM FLOOR VARIANCE	³ / ₈ " (Non-cumulative)



Note: Max panel weight will dictate allowable heights and widths depending on glass selection.



Features & Benefits

0

Narrow Sightlines Maximize your clear view with $1 \frac{1}{2}$ panel interlocks and extrusion profiles.

Flexible Configurations

Choose the system that best fits your space with customizable layouts.

Design Consistency

Easily complement any single glazed, double glazed, or adjacent product.

Ease of Operation

Optimize your space with quick and efficient setup.

No Floor Track

Eliminate unsightly floor tracks with a top supported system.

Maximize Natural Light

Improve mood, reduce stress, and create a more positive environment with increased daylighting.



System Components

Track

Trolly 2

 $1 \frac{1}{2}$ Profile 3

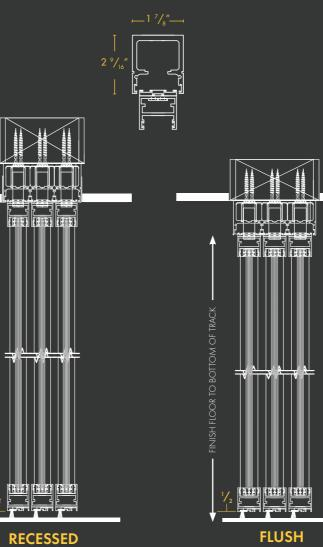
Recessed Pull

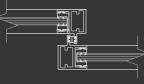
5

Footbolt 6



Track Details





INTEGRATED INTERLOCK

Finishes

Standard Frame & Door Panel Finishes (AAMA 2604 Powder Coat)





Also available in a wide array of custom powder coated RAL Colors and Anodized Finishes.

Glass Options

ZONA Glass Wall Systems can incorporate a variety of glass types to meet your specification.



 Tempered Clear

Laminated

- Low Iron Acoustic
 - Specialty Glass

Hardware Options

ZONA also works with a variety of decorative and specialized hardware manufacturers to meet the requirements of every project. Contact our team to discuss available options.

LADDER PULL

RECESSED PULL

LEVER PULL



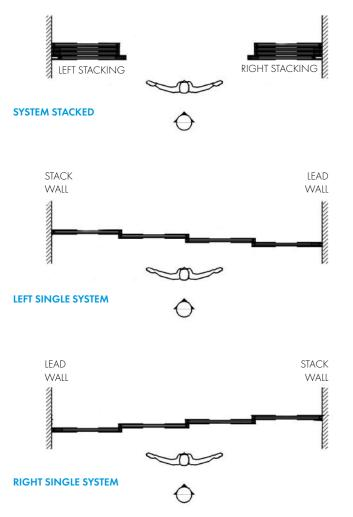


Specialty Configuration Option

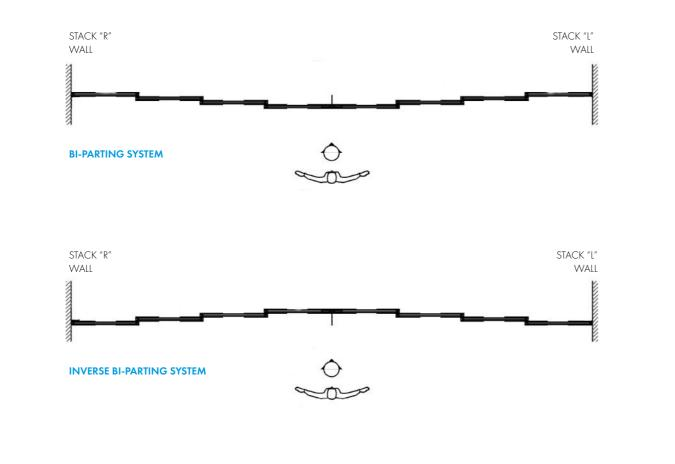
System Configurations

Single-Side Stack up to 6 panel (1-fixed): 20 LF Max. Width Double-Side Stack up to 12-panels (2 fixed), Center bi-parting: 40 LF Max.

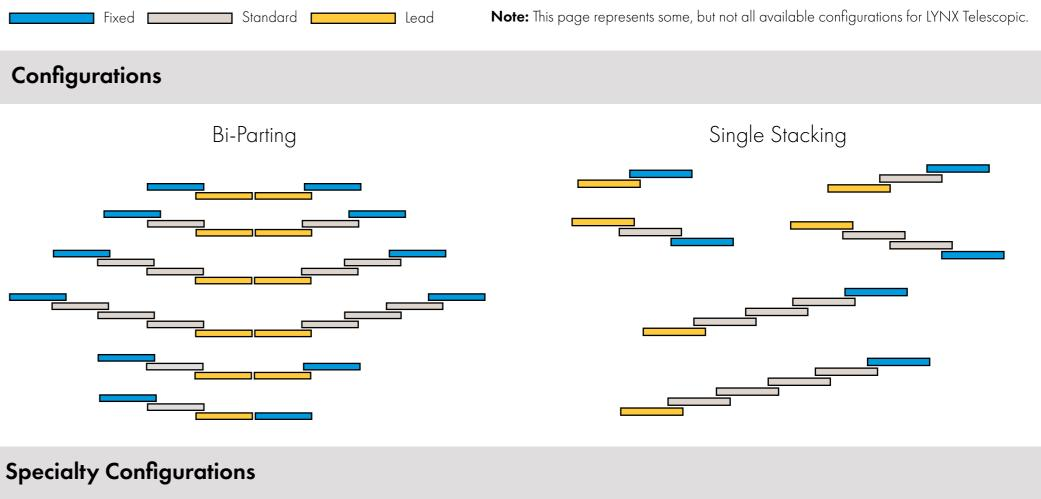
SINGLE STACK

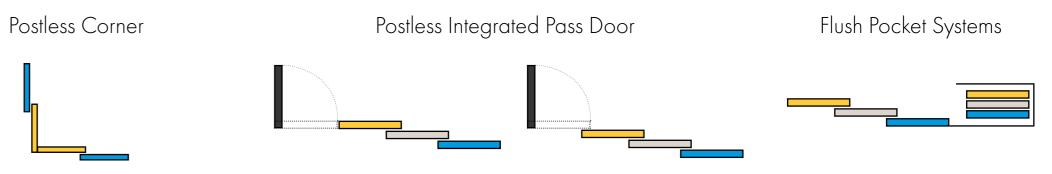


BI-PARTING DOUBLE STACK



ZONA GLASS WALL SYSTEMS







Ъ

Ма



Opening Size Charts

³/₈" Glass

Panel Count

	2	3	4	5	6	7	8
10′0″h	6'10"	10'2"	13'7"	16′11″	20'4"	23′10″	27'1"

Max. System Width

 $\frac{1}{2}$ Glass

Panel Count

	2	3	4	5	6	7	8
9′0″h	6'10"	10'2"	13'7"	16′11″	20'4"	23'10"	27'1"
10′0″h	5'10"	8'9"	11'7"	14′6″	17'4"	20'3"	23'1"

Max. System Width

*All system widths are calculated based on total per panel weight. For exact allowable heights and widths, please contact your local ZONA Glass Wall Systems distributor.



Explore Exceptional Support & Resources

- Our team of experts are ready to help you plan your project, detail your space, and optimize your layout.
- Whether your project is big or small, our local sales, installation, and service professionals are there to help!
- Visit www.zonaglasswallsystems.com to discover the possibilities!





ZONA Glass Wall Systems, Inc.

2099 Main Road, Newfield, NJ 08344 T: 201.329.6279 info@zonaglasswallsystems.com www.zonaglasswallsystems.com

